LIBERTY FLOODLIGHT IP66 RATED

DATE: PROJECT: TYPE:

CATALOG NUMBER LOGIC:



**Driver Housing Required. Configure and Price Separately.** 

\*Accommodates up to 2 lens/shielding media.

#### **CATALOG NUMBER LOGIC**

Example: LBF - 6 - LED - x64 - WFL - SAP - 12 - 11 - A

#### MATERIAL

Aluminum

#### **SERIES**

LBF - Liberty Floodlight

#### STEM LENGTH (specify inches)

3" (Standard), 6", 12", 18", 24", or 30"

#### SOURCE

LED - Chip on Board Technology

#### **LED TYPE**

x64 - 27W LED/2700K x65 - 27W LED/3000K x66 - 27W LED/4000K

#### **OPTICS**

SP - Narrow Spot (15°) FL - Flood (35°) WFL - Wide Flood (60°)

#### FINISH (See page 2 for full-color swatches)

Standard Finishes (BZP, BZW, BLP, BLW, WHP, WHW, SAP, VER)

Premium Finish (ABP, AMG, AQW, BCM, BGE, BPP, CAP, CMG, CRM, HUG, NBP, OCP, RMG, SDS, SMG, TXF, WCP, WIR)

Also available in RAL Finishes

#### **LENS TYPE\***

- 9 Clear (Standard)
- 10 Spread 12 Soft Focus 13 Rectilinear

### SHIELDING\*

11 - Honeycomb Baffle

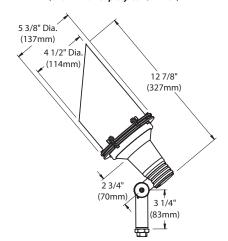
### **CAP STYLE**

- A 45°
- B 90°
- C Flush
- D 45° Less Weephole (Interior Use Only)
- E 90° Less Weephole (Interior Use Only)

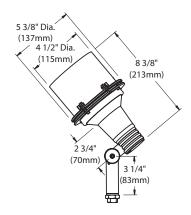
DATE: PROJECT: TYPE:

### **SIDE VIEW**

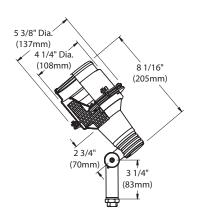
(Shown with Cap Styles A/D - 45°)



(Shown with Cap Styles B/E - 90°)



(Shown with Cap Style C - Flush)



#### STANDARD FINISHES



<u>Click Here</u> to view larger, full-color swatches of all available finishes on our website.

#### PREMIUM FINISHES

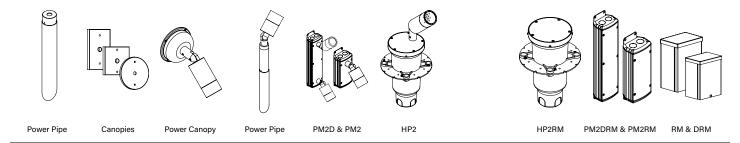


**TEKA** ILLUMINATION

MADE IN THE USA

DATE: PROJECT: TYPE

Accessories (Configure separately)



## **SPECIFICATIONS**

ELECTRICAL	WATTAGE	27W LED
	LED	Integrated LED system with 'X' technology is scalable for field upgrade. Modular design with electrical quick disconnects permit field maintenance. High power, forward throw source complies with ANSI C78.377 binning requirements. Exceeds ENERGY STAR* lumen maintenance requirements. LM-80 certified components. LM-80 certified. Minimum 50,000 hour rated life at 70% of initial lumens (L70). BKSSL technology provides long life, significant energy reduction and exceptional thermal management.
	WIRING	XLPE coated 18AWG, 600V, 150°C rated and certified to UL 1659 standard.
	REMOTE DRIVER	For use with remote LED driver. See remote driver submittal to determine remote distance and wiring requirements prior to detailing field installation of any remote wiring.
PHYSICAL	MATERIALS	Copper and Brass: Constructed from copper and brass. These enduring metals are inherently corrosion resistant. Aluminum: Constructed from Copper-Free aluminum (Type 6061-T6).
	BODY	Hand spun from high purity, solid copper plate. High temperature, silicone 'O' Ring provides water tight seal. Machined from 6061-T6 Aluminum or 360 Brass.
	KNUCKLE	Machined from 6061-T6 Aluminum or 360 Brass. Lamp head adjustment lock screw. High temperature, silicone 'O' Ring provides water-tight seal and compressive resistance to maintain fixture position.
	CAP	Hand spun from high purity, 14GA ASTM 3003-H14 Aluminum with 10GA ASTM 3003-H14 Aluminum Brackets or 16GA ASTM C101 Copper with 12GA AISI 304 Stainless Steel Brackets. Lens alignment lock screws allow for precision adjustment without the redundant opening of the fixture.
	LENS	Shock resistant, tempered, boro silicate glass lens is factory adhered to fixture cap and provides hermetically sealed optical compartment.
	STEM	Machined from heavy wall 1"OD 6061-T6 Extruded Aluminum Tube or 1/8" Wall 330 Extruded Brass Tube.
	INSTALLATION	Machined 1/2" NPSM adaptor for mounting to suitable enclosure.
	OPTICS	Interchangeable OPTIKIT™ modules permit field changes to optical distribution.
	FINISH	Copper and Brass: Natural (NAT): Copper and brass components are sand blasted to expose the porous metal surface. Over time, and with exposure to the elements, the metals will naturally 'weather' resulting in a unique patina. Also available with hand-crafted metal finishes including brown patina (BP), green patina (GP), and polish (POL).
		Copper and brass components are also available in powder coat finishes.
		Optional ceramic clear coat protection (copper and brass components only) seals and protects underlying metals and protects against discoloration, fading, and wear. Highly impervious to chemicals, solvents, and graffiti. For use with natural (NAT) finish.
		Aluminum: StarGuard®, our exclusive RoHs compliant, 15 stage chromate-free process cleans and conversion coats aluminum components prior to application of Class 'A' TGIC polyester powder coating.
	WARRANTY	5 year limited warranty.
c Uus LISTED RoHS ∜	LISTINGS	UL tested to IESNA LM-79. UL Listed. Certified to CAN/CSA/ANSI Standards. RoHs compliant. Suitable for indoor or outdoor use. Suitable for use in wet locations. Additionally suitable for installation within 4' of the ground. IP66 Rated. Made in USA.
RoHS∜		ground, it do nated, wade in dow.
MADE IN THE		
CSA		

**TEKA** ILLUMINATION

**MADE IN THE USA** 

# LAMP & DRIVER DATA

DATE: PROJECT: TYPE:

#### **DRIVER DATA**

Input Volts	AC Input Range	Frequency Hz	Power Factor At Full Load (Efficiency)	THD	InRush Current	Operatin Current	Operation Ambient Temerature	Dimmer Type	Dimmer Range
D27INC	100-277VAC	700mA	>0.90	≤20%	<10A MAX @ 120VAC	700mA	-30° C ~ 60°C (-22° F ~ 140°F)	Incandescent	10-100%

LM79 DATA				LM70 DATA		OPTICAL DATA	
TEKA LED #	CCT (Typ.)	CRI (Typ.)	Input Watts (Typ.)	Minimum Rated Life (hrs.) 70% of initial lumens (L70)	Angle	СВСР	Delivered Lumens
x64	2700K	80	27W	50,000	15°	17591	2310
x64	2700K	80	27W	50,000	35°	4799	2066
x64	2700K	80	27W	50,000	60°	1738	1981
x65	3000K	80	27W	50,000	15°	18502	2430
x65	3000K	80	27W	50,000	35°	5048	2173
x65	3000K	80	27W	50,000	60°	1828	2084
x66	4000K	80	27W	50,000	15°	18939	2487
x66	4000K	80	27W	50,000	35°	5167	2224
x66	4000K	80	27W	50,000	60°	1871	2133

#### **OPTICS**

Optic	Angle	Visual Indicator
Spot	15°	Green
Flood	35°	Yellow
Wide Flood	60°	Blue

POT : 15°	Footcandles			
Distance	Beam Dia.	<b>e64</b> 2700K	<b>e65</b> 3000K	<b>e66</b> 4000K
4'	1'	1088	1147	1170
8'	2'	273	287	293
12'	3'	121	127	130
16'	4'	68	72	73
20'	5'	44	46	47

If using No. 11 Honeycomb Baffle, multiply footcandle values by .80.

LOOD:35°		Footcandles		
Distance	Beam Dia.	<b>e64</b> 2700K	<b>e65</b> 3000K	<b>e66</b> 4000K
4'	3'	300	317	323
8'	6'	75	79	81
12'	8'	33	35	36
16'	11'	19	20	20
20'	14'	12	13	13

If using No. 11 Honeycomb Baffle, multiply footcandle values by .80.

<b>VIDE FLOOD</b>	: 60°		Footcandles			
Distance		Beam Dia.	<b>e64</b> 2700K	<b>e65</b> 3000K	<b>e66</b> 4000K	
4'		5'	109	115	117	
8'		9'	27	29	29	
12'		14'	12	13	13	
16'		19'	7	7	7	
20'		24'	4	5	5	

If using No. 11 Honeycomb Baffle, multiply footcandle values by .80.

# POWER PIPE II INTEGRAL DRIVER HOUSING (D27INC)

DATE: PROJECT: TYPE:

CATALOG NUMBER LOGIC:



\*Includes 12" or 18" Power Pipe with driver housing.

\*\*For use with incandescent dimmer. 120V only for dimming. Driver wattage must match fixture wattage.

\*\*\*Finish color will match fixture finish color.

#### **CATALOG NUMBER LOGIC**

Example: PPII - S12 - D12INC - BZW - B - MT -SF

#### **MATERIAL**

Aluminum

#### **SERIES**

PP - Power Pipe II System

#### **TYPE**

S12 - 12" Stake\*

S18 - 18" Stake\*

J12 - 12" Junction Box\*

J18 - 18" Junction Box\*

#### **DRIVER TYPE\*\***

D27INC - 27W Dimming Driver

#### FINISH (See page 7 for full-color swatches)\*\*\*

Standard Finishes (BZP, BZW, BLP, BLW, WHP, WHW, SAP, VER)

Premium Finish (ABP, AMG, AQW, BCM, BGE, BPP, CAP, CMG, CRM, HUG, NBP, OCP, RMG, SDS, SMG, TXF, WCP, WIR)

Also available in RAL Finishes

#### **CAP STYLE**

B - Single Hole Cap

#### **INPUT VOLTAGE**

MT - 120-277 VAC

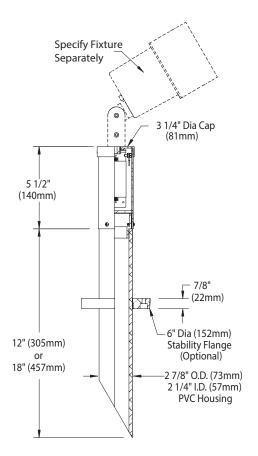
### **OPTIONS**

SF - Stability Flange

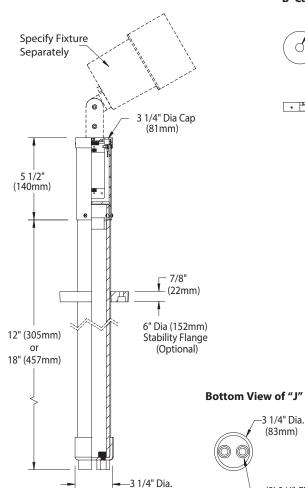
# POWER PIPE II INTEGRAL DRIVER HOUSING (D27INC)

DATE: PROJECT: TYPE:

## STAKE (S)



## JUNCTION (J)



## **CAP STYLE**

#### 'B' Cap (Single Hole)



#### STANDARD FINISHES



Click Here to view larger, full-color swatches of all available finishes on our website.

#### PREMIUM FINISHES



(83mm)

Aleutian Mtn Granite (AMG)

(2) 3/4" CPVC Conduit

Slip Connectors (13mm)

Old Copper (OCP) Weathered Iron

Clear Anodized Powder (CAP)

Hunter Green

Textured Forest

(TXF)

(HUG)

TEKA ILLUMINATION

**MADE IN THE USA** 

# POWER PIPE II INTEGRAL DRIVER HOUSING (D27INC)

DATE: PROJECT: TYPE:

Accessories (Configure separately)

## **SPECIFICATIONS**

ELECTRICAL	DRIVER	For use with 700mA (D27), Class A, constant current driver. 120-277VAC (nominal) primary input voltage. 50/60Hz. >0.94 Power Factor, <10.0A in-rush current, 0.25A input current, <5%THD (nominal at 120VAC full load). Output over-voltage, over-current, and short circuit protection with auto recovery. EMC: FCC47CFR Part 15 Class B compliant. Dimming driver for use with standard incandescent dimmers. 10-100% range.
	WIRING	Teflon® coated wire, 18AWG, 600V, 250° C rated and certified to UL 1659 standard.
PHYSICAL	INSTALLATION	Provides a clean, architectural transition from wiring system to fixture. 2" Schedule 80 PVC pipe. For direct burial into soil or concrete. Available in 12" or 18" length. Available in two installation types:
		STAKE (TYPE S) - 60° angled bottom designed for use with conduit.
		JUNCTION BOX (TYPE J) - Includes [2] 3/4" PVC slip connectors for branch circuit wiring.
	STABLITY FLANGE	Optional 6" diameter, molded stability flange simplifies installation and projects into substrate to simplify installation and reinforce housing stability.
	CAP STYLE	Machined from copper-free aluminum. Single Hole ('B') cap styles.
	DRIVER HOUSING	Fully machined from copper-free aluminum. Stainless steel hardware. High temperature, silicone 'O' Ring provides watertight seal.
	HARDWARE	Tamper resistant, stainless steel hardware.
	FINISH	StarGuard®, our exclusive RoHs compliant, 15 stage chromate-free process cleans and conversion coats aluminum components prior to application of Class 'A' TGIC polyester powder coating. Finish to match fixture (specified separately).
	WARRANTY	5 year limited warranty.
	LISTINGS	UL Listed. Certified to CAN/CSA/ANSI Standards. RoHs compliant. Made in USA.

TEKA ILLUMINATION

MADE IN THE USA